
# ROTTLER EM1100



SIMPLE. VERSATILE. CUTTING EDGE.



- Faster Production Time 200% more spindle horsepower
- Heavier Cuts & Faster Feed Rates 500% more torque
- CNC operation at your fingertips, at the machine
- All new software simple to learn and operate versatile

# **EXPAND YOUR BUSINESS WITH A SECOND MACHINE.**

In many cases, the engine you're working on is worth more than the cost of a new machine.

Many existing Rottler users are purchasing their second EM100 for added production and redundancy, upgrading their technology while keeping older F80/99 for backup. Their customers benefit from the added capacity and faster turnaround time with this combination.

End users have come to know that when a block is machined on a Rottler EM100, it's done right.

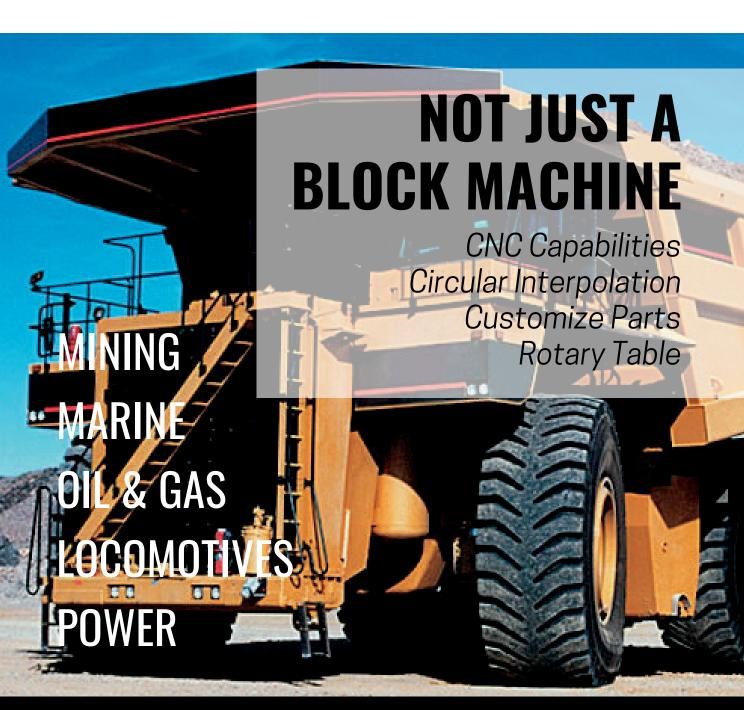




# **VERSATILITY**

### THERE IS NO MACHINE BUILT LIKE A ROTTLER

No other work center can open as many doors for new work - a true multi-purpose machining center. All over the world, Rottler EM100 machine owners are benefiting from built-in versatility, diverse range of tooling, ease of operation Rottler provides.



DESIGN. ENGINEERING. MANUFACTURING. ASSEMBLY. SALES. SERVICE.

ROTTLERMFG.COM



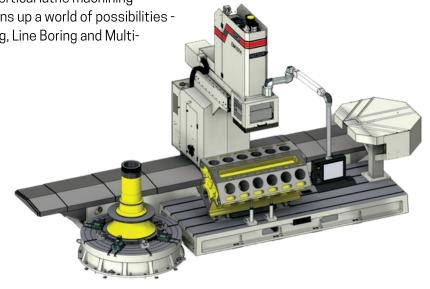
# EXPAND YOUR CAPABILITIES

## THE EM100 IS MORE THAN AN ENGINE BLOCK MACHINING CENTER.

Rottler has packaged the EM100 with vertical lathe machining capabilities. This new advancement opens up a world of possibilities - **four machines in one** - Boring, Surfacing, Line Boring and Multi-Purpose.

# THE INDUSTRY CHANGES. ROTTLER LISTENS.

For 100 years Rottler has responded to the needs of engine rebuilders all over the globe. In this ever changing environment, Rottler continues to build the most modern, accurate and efficient machinery available. It's in the name.





#### **WORLD CLASS SERVICE**

Sales & support, with knowledgeable distributors in Africa, North America, South America, Australia, Europe & Asia.

Many OEMs and their Distributors count on Rottler machines to give their clients quality, consistent rebuilds in the most vital and demanding applications in the world

For decades Rottler has refined supporting this global family with cutting edge sales, service and support direct on your machine.

With Rottler, you're never alone.









# EM103

#### **TARGET INDUSTRY:**

Mid range diesels up to CAT 3508, MTU 16V2000, Cummins QST30

Horizontal travel: 80" (2000mm)



# EM105

#### **TARGET INDUSTRY:**

Large HHP diesels ie: CAT C175-20, MTU 20V4000. Cummins QSK78

Horizontal travel: 132" (3350mm)



# EM109

#### TARGET INDUSTRY:

Very Large HHP diesels ie: CAT 3616, EMD 710 20 cylinder, Waukesha ATV, Cummins QSK95

Horizontal travel: 248" (6300mm)

#### **TARGET INDUSTRY:**

HHP diesels ie CAT 3516, MTU 16V4000, Cummins **OSK60** 

Horizontal travel: 108" (2700mm)



# GM107SP

#### TARGET INDUSTRY:

Large General Machining Center - Ideal for mining component reman centers (CRC). Recondition engine blocks, spindles, housings etc.

Horizontal travel: 164" (4150mm)

# **SPEAK TO AN EXPERT:**

International: Luis Rodriguez

Email: LRodriguez@rottlermfg.com

Ph: (404) 934-2944

WhatsApp: +1 404-934-2944

**Domestic:** 

**Ed Kiebler** 

Email: Ed@rottlermfg.com

Ph: (206) 915-6810









